# Crowdsourced Police Shooting Data: What We Know and What We're Missing

Justin Nix, University of Nebraska Omaha Geoffrey P. Alpert, University of South Carolina

114<sup>th</sup> Annual Meeting of the American Sociological Association

New York, NY

August 13, 2019

### Background

Official data on OIS are "a national embarrassment" 1

- Rise of crowdsourced data
  - WAPO, The Guardian, Fatal Encounters, Mapping Police Violence...
  - Accompanying increase in studies utilizing these data <sup>2-5</sup>
  - ...Accompanying increase in our understanding of OIS?

- BUT NEVER FORGET:
  - All of these databases only track \*fatal\* OIS

The New Hork Times

#### More Racial Diversity in U.S. Police Departments Unlikely to Reduce Shootings: Study

New York Times, 23 Jul 2019

U.S. | More Racial Diversity in U.S. Police Departments Unlikely to Reduce Shootings: Study (Reuters) - White police officers in...



#### There Is No Epidemic of Racist Police Shootings

Yahoo! News, 31 Jul 2019

The Democratic presidential candidates have revived the anti-police rhetoric of the Obama years.



#### Study: Increasing police forces' diversity does not reduce racial disparity in shootings

The Hill, 23 Jul 2019

Increasing diversity among officers may not be enough alone to lead to lessening racial disparity in police shootings...



#### Police are more likely to kill men and women of color

SFGate, 05 Aug 2019

(The Conversation is an independent and nonprofit source of news, analysis and commentary from academic experts.) Frank Edwards...

### What's the Big Deal?

- Deadly force = "physical force capable of or likely to kill; it does not always kill" <sup>6</sup>
  - Police officers often miss
  - People often survive gunshot wounds
- What factors influence the likelihood of an OIS becoming fatal?
  - Rounds fired/landed, gun caliber, proximity to trauma centers, whether officers administer aid
  - Whether bullets hit vital organs

#### **VICE News Data**

 Sought information on <u>all</u> OIS by the 50 largest jurisdictions in the US, from 2010 to 2016

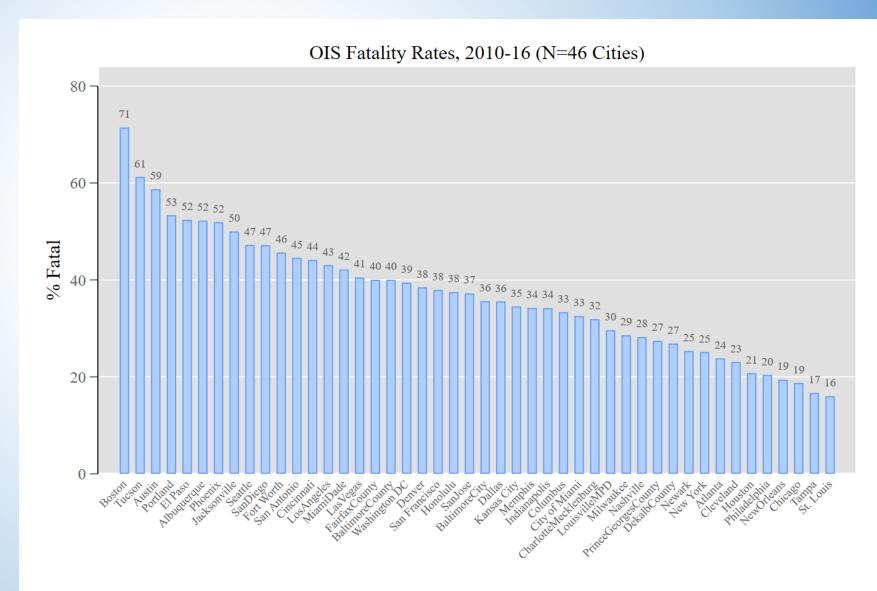
FOIA requests, district attorneys, some crowdsourcing

Some apparent shenanigans with a few agencies

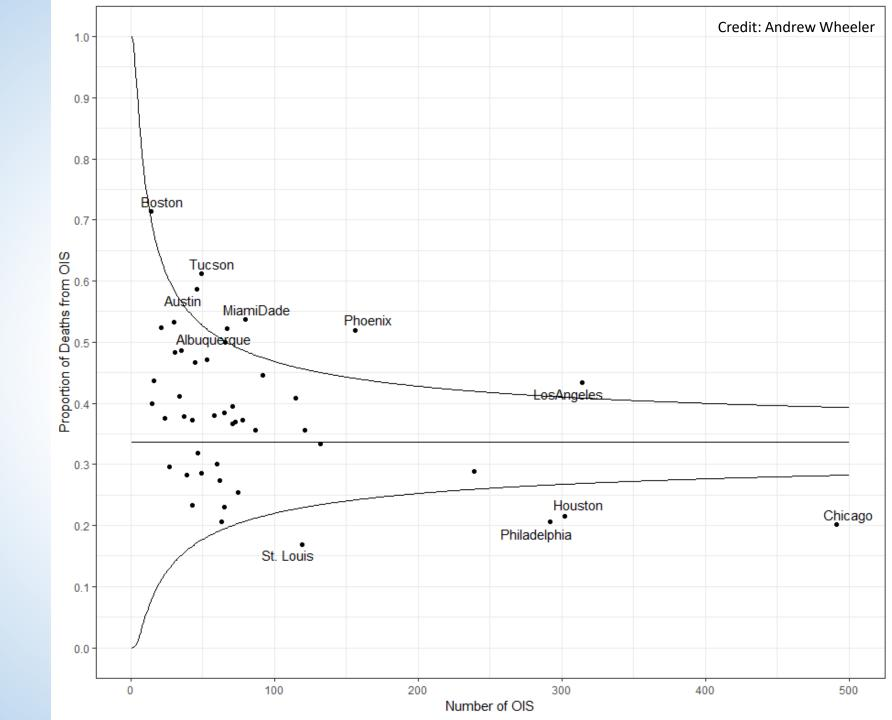
Final sample: 4,117 OIS across 47 jurisdictions\*

#### Variation Across Jurisdictions

- Overall fatality rate = 37%
- Ranges from low of 16% (St. Louis) to a high of 71% (Boston)
- Caution against ranking



- A lot of the variation is noise
- Even the outliers aren't that far outside the predicted funnel
- Still, some interesting regional patterns



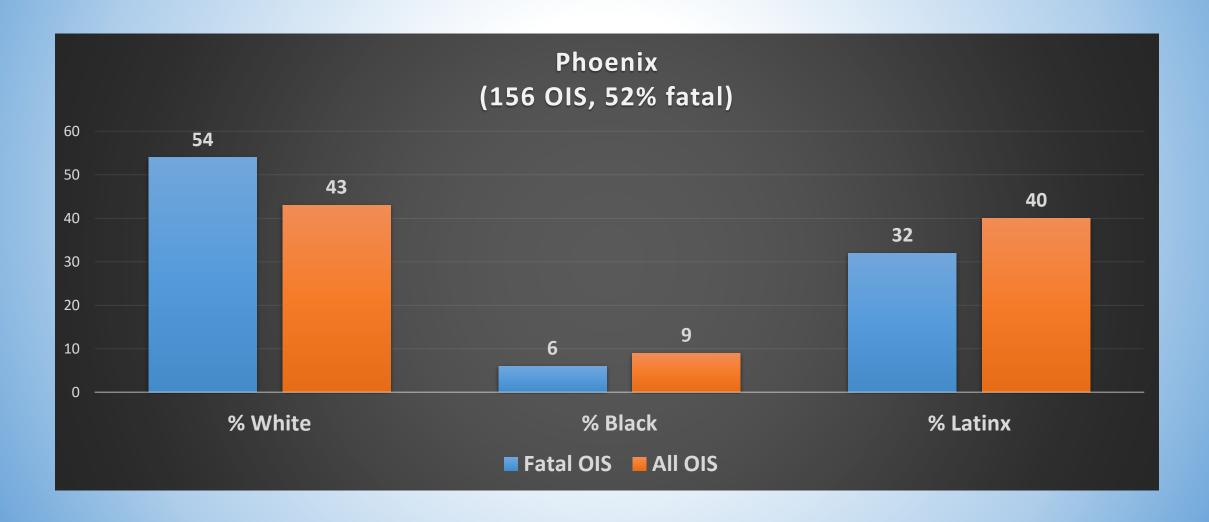
#### Takeaways

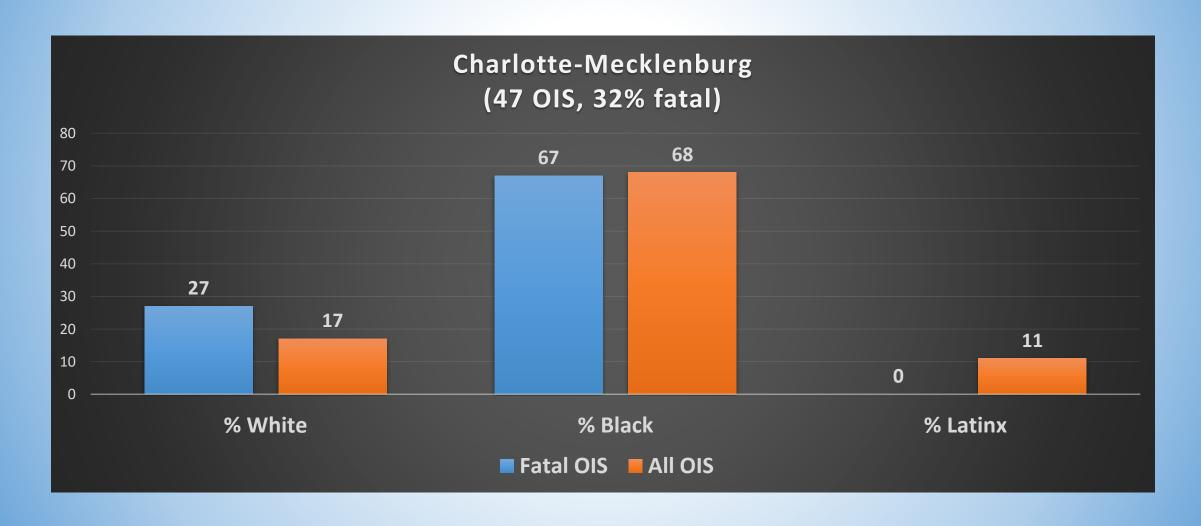
- OIS are statistically rare events
  - Very hard to "predict" them with regression models
  - Especially without a meaningful benchmark <sup>7</sup>
- Fatal OIS are not a random sample of all OIS
  - Fatality rate varies across both time and space
- Aggregation bias
- Are we misleading ourselves when we analyze datasets that only capture fatalities?

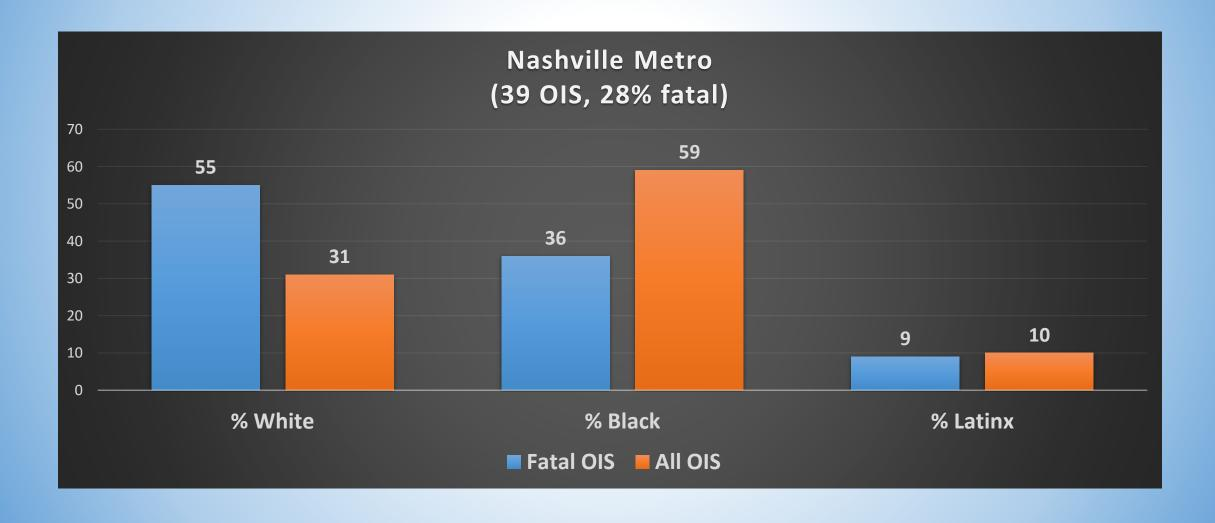
What percentage of people shot at by police were White, Black, or Latinx?

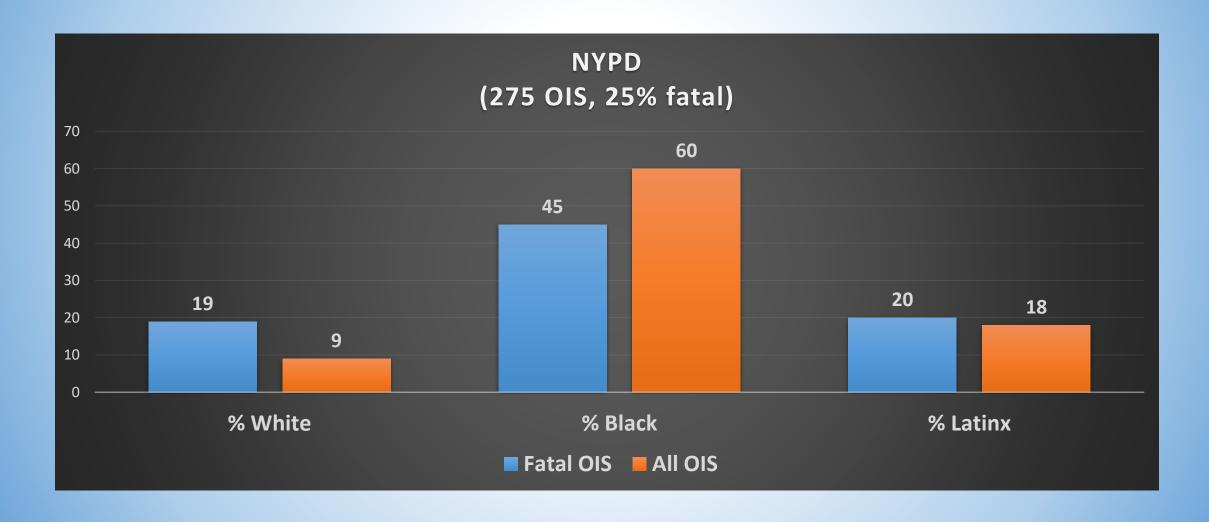
	FATALITIES ONLY				ALL OIS			
	Mean	Std. Dev.	Min	Max	Mean	Std. Dev.	Min	Max
% White	35.6	22.0	3.0	81.8	30.7	20.0	4.8	76.7
% Black	44.3	30.0	4.0	90.3	48.0	28.2	4.8	87.4
% Latinx	16.1	19.7	0.0	56.0	17.4	16.6	0.0	51.2

<sup>\*</sup> NOTE: N = 21 jurisdictions









#### **Implications**

- We need to know about every time an officer shoots at someone
  - Ideally, every time they point their guns 8
  - Many major city departments are leading the way in terms of transparency
- Rethink waiting for EMS?
  - Difference between life and death can be minutes.
  - EMTs often administer painkillers, which can make it difficult for surgeons to communicate with victims
- Researchers: remember what we can and cannot conclude by analyzing crowdsourced fatal OIS data

#### References

- 1. Alpert, G. (2015). Listening Session on Policy and Oversight: Use of Force Research and Policies [Oral testimony]. Cincinnati, OH: President's Task Force on 21st Century Policing.
- 2. Nix, J., Campbell, B., Byers, E., & Alpert, G. (2017). A bird's eye view of citizens killed by police in 2015: Further evidence of implicit bias. *Criminology & Public Policy*, 16(1), 309-340.
- 3. Bor, J., Venkataramani, A., Williams, D., & Tsai, A. (2018). Police killings and their spillover effects on the mental health of black Americans: a population-based, quasi-experimental study. *The Lancet*, 392(10144), 302-310.
- 4. Cesario, J., Johnson, D., & Terrill, W. (2019). Is there evidence of racial disparity in police use of deadly force? Analyses of officer-involved fatal shootings in 2015–2016. *Social Psychological and Personality Science*, 10(5), 586-595.
- 5. Johnson, D., Tress, T., Burkel, N., Taylor, C., & Cesario, J. (2019). Officer characteristics and racial disparities in fatal officer-involved shootings. *PNAS*. Advance online publication. DOI: 10.1073/pnas.1903856116.
- 6. Fyfe, James J. 1978. Shots Fired: An Examination of New York City Police Firearms Discharges. Ann Arbor, MI: University Microfilms International.
- 7. Tregle, B., Nix, J., & Alpert, G. (2019). Disparity does not mean bias: making sense of observed racial disparities in fatal officer-involved shootings with multiple benchmarks. *Journal of Crime and Justice*, 42(1), 18-31.
- 8. Wheeler, A., Phillips, S., Worrall, J., & Bishopp, S. (2017). What Factors Influence an Officer's Decision to Shoot? the Promise and Limitations of Using Public Data. *Justice Research and Policy*, 18(1), 48-76.